Vertical Mast Lifts CE, UKCA

Genie® GR-12, GR-15 & GR-20

Specifications

Models	GR-12		GR-15		GR-20	
Measurements	US	METRIC	US	METRIC	US	METRIC
Working height max indoor ⁽¹⁾	17 ft 4 in	5.45 m	20 ft 8 in	6.47 m	25 ft 9 in	8.02 m
Working height max outdoor ⁽¹⁾	15 ft 1 in	4.80 m	17 ft 1 in	5.40 m	21 ft 6 in	6.70 m
Platform height max indoor	11 ft 4 in	3.45 m	14 ft 8 in	4.47 m	19ft 9in	6.02 m
Platform height max outdoor	9 ft 1 in	2.80 m	11 ft 1 in	3.40 m	15 ft 6 in	4.70 m
B Platform dimensions (lengthxwidth) - Standard retracted	35×29.5 in	$0.89 \times 0.75 \mathrm{m}$	35×29.5 in	$0.89 \times 0.75 \mathrm{m}$	35×29.5 in	$0.89 \times 0.75 \mathrm{m}$
Platform dimensions (lengthxwidth) - Standard extended	55×29.5 in	1.4×0.75 m	55×29.5 in	1.4×0.75 m	55×29.5 in	1.4×0.75 m
• Height - stowed	5 ft 10 in	1.78 m	5 ft 10 in	1.78 m	6ft 6in	1.98 m
Length- stowed	4ft 5in	1.35 m	4ft 5in	1.35 m	4ft 5in	1.35 m
• Width	2ft 5.5 in	0.75 m	2 ft 5.5 in	0.75 m	2 ft 7.5 in	0.80 m
Ground clearance (center)	2.5 in	6 cm	2.5 in	6 cm	2.5 in	6 cm

Productivity

rioddotivity						
Maximum platform occupancy (in/out)	1/1		1/1		1/1	
Lift capacity	500 lb	227 kg	500 lb	227 kg	350 lb	159 kg
Lift capacity - extension deck extended	250 lb	113 kg	250 lb	113 kg	250 lb	113 kg
Drive speed - stowed	2.5 mph	4.0 km/h	2.5 mph	4.0 km/h	2.5 mph	4.0 km/h
Drive speed - raised	0.5 mph	0.8 km/h	0.5 mph	0.8 km/h	0.5 mph	0.8 km/h
Gradeability ⁽²⁾	30 %		30 %		30 %	
Turning radius - inside	0 in	0 cm	0 in	0 cm	0 in	0 cm
Turning radius - outside	4ft 4in	1.32 m	4ft 4in	1.32 m	4ft 4in	1.32 m
Lifting speed - raise/lower	20/18 sec		21/19 sec		24/21 sec	
Controls - proportional	24V DC		24V DC		24V DC	
Tires - Solid non-marking	10×3×8 in	25×8×20 cm	10×3×8 in	25×8×20 cm	10×3×8 in	25×8×20 cm
Tilt sensor activation (front to back/side to side)	3°/1.5°		3°/1.5°		3°/1.5°	

Power

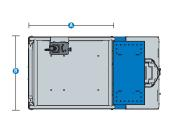
Power	24V (4×6	24V (4×6V 225Ah)		24V (4×6V 225Ah)		24V (4×6V 225Ah)	
Hydraulic tank capacity	2.2 gal	8.33 L	2.2 gal	8.33 L	2.2 gal	8.33 L	

Weight(3) and Floor Loading(4)

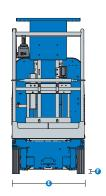
Weight	1,681 lb	763 kg	2,178 lb	988 kg	2,513 lb	1,140 kg
Tire load max.	680 lb	308 kg	720 lb	327 kg	870 lb	395 kg
Tire contact pressure	104.6 psi	721.3 KPa	110.8 psi	763.7 Kpa	133.8 psi	922.8 Kpa
Occupied floor pressure	200.87 psf	9.6 kPa	251.99 psf	12.1 kPa	250.39 psf	12.0 kPa

Sound and Vibration Levels

Sound Pressure level (ground workstation)	< 70 dBA < 70		dBA	< 70 dBA		
Sound Pressure level (platform workstation)	< 70 dBA		< 70 dBA		< 70 dBA	
Vibrations	< 8 ft 2 in/s ²	$< 2.5 \text{m/s}^2$	< 8 ft 2 in/s ²	$< 2.5 \text{m/s}^2$	< 8 ft 2 in/s ²	$< 2.5 \text{m/s}^2$











 ⁽¹⁾ The metric equivalent of working height adds 2m to platform height. U.S. adds 6ft to platform height.
(2) Gradeability applies to driving on slopes and may vary depending on options and machine configurations. See operator's manual for details regarding slope ratings.
(3) Weight refers to standard configuration and may vary depending on options and/or country standards.
(4) Floor loading information is approximate and may vary depending on options and machine configurations. It should be used only with adequate safety factors.

Vertical Mast Lifts CE, UKCA


Genie® GR-12, GR-15 & GR-20

SKU: Standard Model

- GR-12, 110V (charger & power to platform)*
- GR150001CE0003: GR-15, 220V (charger & power to platform)
- GR200001CE0005: GR-20, 220V (charger & power to platform)
 - * Build to Order

SKU: Standard Model

- GR-12, 220V (charger & power to platform)*
- GR150001CE0001: GR-15, 110V (charger & power to platform)
- GR200001CE0006: GR-20, 110V (charger & power to platform)











Zero Inside Turning Radius



Genie Genuine Accessories(1)

- Lift Tools productivity tools
- Lift Connect Telematics subscription extension
- Tech Pro Link Connector

(1) More accessories available from Genie Genuine Parts.

Product specifications are subject to change without notice or obligation. Photographs and/or drawings herein are for illustrative purposes only. Refer to the appropriate Operator's Manual for instructions on proper equipment use. Failure to follow instructions in the Operator's Manual may result in serious injury or death. The only warranty applicable to our equipment is the standard written warranty applicable to the particular product and sale and we make no other warranty, express or implied. Products and services listed may be trademarks, service marks or trade names of Terex Corporation and/or their subsidiaries in the USA and many other countries. Terex, Genie, Quality By Design, Xtra Capacity, Lift Power, Lift Guard, Lift Tools, Lift Connect and Tech Pro Link are registered trademarks of Terex Corporation or its subsidiaries.



Tech Pro Link connector Tie-down attachment points

