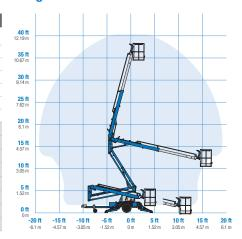
Trailer-Mounted Boom Lifts ANSI A92.20, CSA B354.6

TZ[™]-34/20 & TZ-50

Specifications

Models US Metric US Measurements Metric Working height max. (1) 40 ft 55 ft 6 in 16.92 m 12.19 m Platform height 34 ft 10.36 m 49ft 6in 15.09 m Entry height- extended 6.4 in $0.16\,m$ 1 ft 8 in 0.51 m Horizontal reach 18 ft 4 in 5.59 m 29ft 2in 8.89 m Clear out reach 13 ft 5 in 4.09 m 23 ft 1 in 7.04 m Up-and-over clearance 16ft 1 in 4.90 m 22 ft 6.71 m 2ft 2.8 in 0.68 m 2ft 2.8in 0.68 m A Platform length 3ft 8in 1.12 m 3ft 8in 1.12 m B Platform width 6ft 4.5 in 1.94 m 6ft 10in 2.08 m • Height - stowed D Length- stowed 18ft 0.5 in 5.50 m 23ft 6in 7.16 m Width- stowed 4ft 9.1 in 1.45 m 5ft 6in 1.68 m 0.25 m 9.5 in $0.24 \, \text{m}$ 10 in Ground clearance 10 ft 8.4 in 14ft 4in 4.37 m G Length-outrigger footprint $3.26\,\mathrm{m}$ 3.59 m 14ft 4in 4.37 m (1) Width-outrigger footprint 11 ft 9.4 in

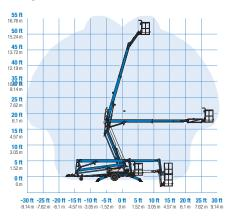
Range of motion TZ-34/20



Productivity

Troductivity				
Lift capacity (ANSI, CSA)- standard	500 lb	227 kg	500 lb	227 kg
Lift capacity (ANSI, CSA) - rotating platform	460 lb	209 lb	500 lb	227 kg
Lift capacity (CE/AUS) - standard	440 lb	200 kg	440 lb	200 kg
Lift capacity (CE/AUS) - rotating platform	400 lb	181 kg	440 lb	200 kg
Platform rotation - mechanical	90°		-	
Platform rotation - hydraulic		-	160°	
Turntable rotation	35	9°	359°	
Outrigger leveling capability		1	1°	
Towing speed rate	60 mph	97 km/h	60 mph	97 km/h
Tongue weight - ANSI, CSA	315 lb	143 kg	400 lb	181 kg
Tongue weight - CE	163 lb	74 kg	220 lb	100 kg
Tire size - ANSI, CSA	ST 205	/75 R15	ST 225	/75 R15
Tire size - CE	185R-14C		215 R14C	

Range of motion TZ-50

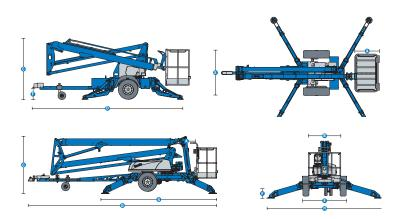


Power

Power source- standard	24V (4×6V 225Ah)			
Hydraulic tank capacity	2.65 gal	10 L	4.75 gal	18 L
Hydraulic system capacity	4.5 gal	17L	8.0 gal	30 L
Weight ⁽³⁾				
Weight- ANSI, CSA, Australia	3,155 lb	1,431 kg	4,400 lb	1,996 kg

Sound and Vibration Levels

Sound Pressure level (ground workstation)	< 70 dBA
Sound Pressure level (platform workstation)	< 70 dBA
Vibrations	< 2.5 m/s ²



Trailer-Mounted Boom Lifts ANSI A92.20, CSA B354.6

Genie® TZ™-34/20 & TZ-50

SKU: Standard Model

• TZ340001AD0001: TZ-34 DC

• TZ500001AD0001: TZ-50 DC, Hybrid

• TZ500001AD0002: TZ-50 DC

* Build to Order

0p	tion availability S	S+	Bt0
	High capacity battery	0	0
	Standard battery	V	0
	Battery charge indicator (BCI)	0	0
0	Drive and set option		0
Power	24V DC Power	V	V
	359 degree non-continuous rotation	V	V
	Hour meter	V	V
	Illuminated outrigger indicators	V	V
	Tilt alarm sensor	V	✓
	Fluorescent tube caddy		
	Horn	0	0
	Platform rotation (hydraulic) 160 degrees (TZ-50 only)		0
Æ	Platform rotation (manual) 90 degrees (TZ-34/20 only)		0
윤	Tool tray	V	
Platform	AC power to platform	V	V
4	Aluminum 26.8in x 44in platform	V	V
	Self leveling platform (2.5 degrees)	V	V
	Variable speed control system	V	V
	Lift Connect Telematics	0	0
	Lift Connect with Access Manager upgrade	0	0
	Ball coupler 2 in	V	0
	Flashing beacon	0	0
	Non-marking outrigger foot pads Spare tire		0
			0
Chassis	Wheel chocks (TZ-34/20 only)	V	
	10in solid plastic wheel (TZ-50 only)	V	V
	8in solid plastic wheel (TZ-34/20 only)	V	V
as	Automatic leveling system (11 degrees)	V	V
ည	Auxiliary platform descent	V	V
	Combination hitch	V	V
	Forklift pockets	V	V
	Highway safety chains with snap lock	V	V
	Hydraulic outriggers	V	V
	Hydraulic surge breaks	V	✓
	LED brake light	V	V
	Mechanical parking brake	V	V
	Outrigger interlocks	✓	V

S Standard
S+ Standard +
■Bt0 Build to Order
✓ Standard Features
Options








Truck Towable

Quick Setup

Low Floor Loading



Genie Genuine Accessories(1)

- Ball coupler 2 5/16 in
- Clevis coupler
- Dual 10in air-filled tires (TZ-34/20 only)
- I.D. pintle ring coupler 2 1/2 in
- $\begin{tabular}{ll} \end{tabular} \begin{tabular}{ll} \end{tabular} \beg$

Product specifications are subject to change without notice or obligation. Photographs and/or drawings herein are for illustrative purposes only. Refer to the appropriate Operator's Manual for instructions on proper equipment use. Failure to follow instructions in the Operator's Manual may result in serious injury or death. The only warranty applicable to our equipment is the standard written warranty applicable to the particular product and sale and we make no other warranty, express or implied. Products and services listed may be trademarks, service marks or trade names of Terex Corporation and/or their subsidiaries in the USA and many other countries. Terex, Genie, Quality By Design, Xtra Capacity, Lift Power, Lift Guard, Lift Tools, Lift Connect and Tech Pro Link are registered trademarks of Terex Corporation or its subsidiaries.

Updated 10/21

