Telescopic Boom Lifts ANSI A92.20, CSA B354.6

# Genie® S®-40 XC™ & S-45 XC, S-40 TraX™ & S-45 TraX

# **Specifications**

#### Models S-40 XC & S-40 TraX S-45 XC & S-45 TraX US US Measurements Metric Metric Working height max.(1) 45 ft 6 in 14,04 m 50ft 6in 15,56 m Working height max.(TraX)(1) 45 ft 8 in 14,09 m 50ft 8in 15,61 m Platform height max. 39 ft 6 in 12.04 m 44ft 6in 13.56 m Platform height max.(TraX) 39 ft 8 in 12,09 m 44ft 8 in 13,61 m 9.47 m 36 ft 2 in Horizontal reach max. 31 ft 1 in 11.02 m Below ground reach 1ft 0,30 m 4ft 2in 1,27 m 3 ft/2 ft 6 in 0.91 m/0.76 m 3 ft/2 ft 6 in 0.91 m/0.76 m A Platform length (8 ft/6 ft) B Platform width (8 ft/6 ft) 8ft/6ft 2,44 m/1,83 m 8ft/6ft 2,44 m/1,83 m 8 ft 3 in 2,51 m 8 ft 3 in 2,51 m • Height - stowed (tires) • Height - stowed (TraX) 8ft 6in 2,59 m 8ft 6in 2.59 m Length - stowed (tires) 26 ft 4 in 8.03 m 31 ft 1 in 9.47 m 26 ft 4 in 8.03 m 31 ft 1 in 9.47 m Length - stowed (TraX) 8ft 2in 2,49 m 8ft 2in 2,49 m Width (tires) Width (TraX) 8ft 1,6in 2,48 m 8ft 1,6in 2,48 m 8ft 1 in 2,46 m Wheelbase 8 ft 1 in 2,46 m G Ground clearance - center (tires) 1 ft .5 in 0.32 m 1 ft .5 in 0.32 m 1ft 7in 0,48 m 1ft 7in 0,48 m G Ground clearance - center (TraX) 3ft 4in 1,02 m 3ft 4in 1,02 m Height under counterweight

#### **Productivity**

660 lb	300 kg	660 lb	300 kg
1 000 lb	454 kg	1 000 lb	454 kg
3/2		3	/2
160°		160°	
_	_	5ft	1,52 m
_	_	13	33°
36	60°	36	60°
38 in	0,97 m	38 in	0,97 m
4,0 mph	6,40 km/h	4,0 mph	6,40 km/h
2,04 mph	3,28 km/h	2,04 mph	3,28 km/h
0,68 mph	1,1 km/h	0,68 mph	1,1 km/h
0,68 mph	1,1 km/h	0,68 mph	1,1 km/h
45 %		45 %	
7°.	/5°	7°	/5°
6ft 10in/	2,08 m/	6ft 10in/	2,08 m/
17 ft 2 in	5,23 m	17ft 2in	5,23 m
6ft 10in/	2,08 m/	6ft 10in/	2,08 m/
17 ft 2 in	5,23 m	17ft 2in	5,23 m
315/5	55D20	315/	55D20
Tr	aX	Tr	aX
	1 000 lb  3 16	1 000 lb 454 kg  3/2 160°  — 360°  380°  380°  4,0 mph 6,40 km/h 2,04 mph 3,28 km/h 0,68 mph 1,1 km/h 0,68 mph 1,1 km/h 45% 7°/5°  6ft 10 in/ 2,08 m/ 17ft 2 in 5,23 m 6ft 10 in/ 2,08 m/	1 000 lb 454 kg 1 000 lb  3/2 3  160° 16  — 5ft  — 5ft  360° 36  38 in 0,97 m 38 in  4,0 mph 6,40 km/h 4,0 mph 2,04 mph 3,28 km/h 2,04 mph 0,68 mph 1,1 km/h 0,68 mph 0,68 mph 1,1 km/h 0,68 mph 45% 45  7°/5° 7°  6ft 10 in/ 2,08 m/ 6ft 10 in/ 17ft 2 in 5,23 m 17ft 2 in 6ft 10 in/ 17ft 2 in 5,23 m 17ft 2 in  315/55020 315/5

### **Power**

Power	Die	esel	Die	sel
Hydraulic tank capacity	38 gal	144 L	38 gal	144 L
Fuel tank capacity	35 gal	132 L	35 gal	132 L

## Weight<sup>(3)</sup> and Floor Loading<sup>(4)</sup>


Weight (tires)	13 945 lb	6 325 kg	15 800 lb	7 167 kg
Weight (TraX)	17 120 lb	7 765 kg	19 010 lb	8 623 kg
Tire contact pressure	92 psi	634 kPa	92 psi	634 kPa
Track contact pressure	22 psi	151,7 kPa	25 psi	172,4 kPa
Occupied floor pressure (tires)	162 psf	7,76 kPa	187 psf	8,95 kPa
Occupied floor pressure (TraX)	201 psf	9,6 kPa	223 psf	10,7 kPa

### **Sound and Vibration Levels**


Sound Pressure level (ground workstation)	90 dBA	90 dBA
Sound Pressure level (platform workstation)	77 dBA	77 dBA
Vibrations	$< 2,5  \text{m/s}^2$	< 2,5 m/s <sup>2</sup>

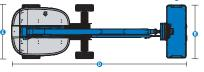
- (1) The metric equivalent of working height adds 2 m to platform height. The imperial equivalent adds 6ft to platform height.
- (2) Gradeability applies to driving on slopes and may vary depending on options and machine configurations. See operator's manual for details regarding slope ratings.
- (3) Weight refers to standard configuration and may vary depending on options and/or country standards
- (4) Floor loading information is approximate and may vary depending on options and machine configurations. It should be used only with adequate safety factors.

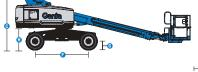
# Range of motion S-40 XC/S-40 TraX



## Range of motion S-45 XC/S-45 TraX













Telescopic Boom Lifts ANSI A92.20, CSA B354.6

# Genie® S®-40 XC™ & S-45 XC, S-40 TraX™ & S-45 TraX

# SKU: Standard Model

- S40XC001AF0017: S-40 XC, 4WD
- S40XC001AF0022: S-40 XC, Lift Power 3kW, 4WD
- S40XC001AF0023: S-40 XC, Lift Power 12kW Welder Ready, 4WD

# **SKU:** Standard Model

- S45XC001AF0051: S-45 XC, 4WD
- **\$45XC001AF0052:** S-45 XC, Lift Power 3kW, 4WD
- S45XC001AF0099: S-45 XC, Lift Power 12kW Welder Ready, 4WD

\* Build to Order

Opti	on availability	S	S+	Bt0
	49 hp, 37 kW, Deutz D2.9L, Diesel, T4f	V	_	~
	49 np, 37 kW, Deutz Dz.9t., Diesel, 141 49 np, 37 kW, Perkins 404F-E22T, Turbo Diesel, T4f	<u> </u>	V	
	49 lip, 57 kW, Ferkilis 404F-E221, 10100 bleser, 141			
ē	Cold weather package			
	Positive air shutdown system			
<u> </u>	Anti-restart engine protection	V	·	/
	Auto engine fault shutdown	·	~	
	In cylinder glow plug (diesel only)	·	~	
	6ft/1,83m dual-entry platform with side swing gate			0
	8ft/2,44m tri-entry platform with side swing gate	<u>/</u>	V	V
	Dual axis joystick steering	V .	V	V
	Thumb rocker steering			
	Air line to platform		_	0
	Control box covers		0	0
	Lift Guard Full Mesh panels			
	Lift Guard Half Mesh panels		0-	0
Ε -	Light Package: drive and work lights		0	0
0 -	Platform auxiliary top rail			
	Lift Power 3kW AC Generator, 110V/60Hz Lift Power 3kW AC Generator, 220V/50Hz			
₫ -	Lift Power 3kW Ac Generator, 2207/30HZ Lift Power 12kW Welder Ready			
	660lb/300kg & 1000lb/454kg dual load capacity with automatic envelope control	V		/
	Drive enable system	~	~	
	Horn	~	~	
	Lift Guard Contact Alarm	v	~	~
	Lift Tools Work Tray	~	~	
	Platform load sense system	~	~	
	Proportional controls	·	~	
	Self-leveling platform	~	~	
	• •			
	Lift Connect Telematics	<b>V</b>	V	V
	Telematics-ready	V	V	V
	Lift Connect with Access Manager upgrade		0	0
	Biodegradable hydraulic oil			
	Cold weather hydraulic oil			
	Fire resistant hydraulic oil			0
	High floatation, air-filled tires Rough terrain, foam-filled tires	<b>✓</b>	0	·
	0 /	•	0	0
	Rough terrain, foam-filled, non-marking tires TraX track drive system		U	0
<u>.o.</u>	Deluxe hostile environment kit			
97	Hostile environment kit			
ha -	LPG tank 33.5 lb			
	Tow package			
	2 speed wheel motors	V	V	/
	Active oscillating axle	·	~	
	Alarm package: includes flashing beacon and travel alarm	·	~	
	Chassis tilt lift and drive function cut-out	·	~	
	Descent, tilt and motion alarm	·	·	V
	Dual battery system	·		
			-	-
	• •	1	V	V
	Hour meter	レレ	V	V
	• •	_		

S Standard
S+ Standard +
BtO Build to Order
Standard Features
Options







**Rugged Terrainability** 

**Xtra Capacity** 

**Zero-Load Calibration** 



#### Genie Genuine Accessories(1)

- Lift Tools Productivity Tools
- Lift Connect Telematics
- Tech Pro Link Handheld Device

(1) More accessories available from Genie Genuine Parts.

Product specifications are subject to change without notice or obligation. Photographs and/or drawings herein are for illustrative purposes only. Refer to the appropriate Operator's Manual for instructions on proper equipment use. Failure to follow instructions in the Operator's Manual may result in serious injury or death. The only warranty applicable to our equipment is the standard written warranty applicable to the particular product and sale and we make no other warranty, express or implied. Products and services listed may be trademarks, service marks or trade names of Terex Corporation and/or their subsidiaries in the USA and many other countries. Terex, Genle, Quality By Design, Xtra Capacity, Lift Power, Lift Guard, Lift Tools, Lift Connect and Tech Pro Link are registered trademarks of Terex Corporation or its subsidiaries.

02/24



