enie® S®-80 HF & S-85 HF

Specifications

Models	S-80 HF		S-85 HF	
Measurements	US	Metric	US	Metric
Working height max. ⁽¹⁾	86 ft	26.38 m	91 ft	27.91 m
Platform height max.	80 ft	24.38 m	85 ft	25.91 m
Horizontal reach max.	68 ft 6 in	20.88 m	72 ft 6 in	22.10 m
Below ground reach	5ft 6in	1.68 m	8ft 8in	2.64 m
A Platform length (8 ft/6 ft)	3 ft/2 ft 6 in	0.91 m/0.76 m	3 ft/2 ft 6 in	0.91 m/0.76 m
B Platform width (8 ft/6 ft)	8 ft/6 ft	2.44 m/1.83 m	8 ft/6 ft	2.44 m/1.83 m
• Height - stowed (tires)	9ft 2in	2.80 m	9ft 2in	2.80 m
Length - stowed (tires)	37 ft 7 in	11.23 m	40 ft 7 in	12.37 m
Length - storage/transport (jib tucked under)		-	33 ft 8 in	10.25 m
Width (tires)	8ft 6in	2.59 m	8ft 6in	2.59 m
(3) Wheelbase	9ft 4in	2.85 m	9ft 4in	2.85 m
G Ground clearance - center (tires)	15.8 in	0.40 m	15.8 in	0.40 m
1 Height under counterweight	3ft 7in	1.09 m	3ft 7in	1.09 m

Productivity

1 Touristity				
Lift capacity max unrestricted	600 lb	272 kg	600 lb	272 kg
Lift capacity max restricted	1,000 lb	454 kg	1,000 lb	454 kg
Number of Platform Occupants	2		2	
Platform rotation	160°		160°	
Jib length	_		5ft	1.52 m
Vertical jib rotation (up/down)	_		133°	
Turntable rotation	360°		360°	
Turntable tailswing	5ft 3in	1.6 m	5ft 3in	1.6 m
Drive speed - stowed (tires)	3.0 mph	4.8 km/h	3.0 mph	4.8 km/h
Drive speed - raised (tires)	0.5 mph	0.2 m/s	0.5 mph	0.2 m/s
Gradeability - stowed ⁽²⁾	45 %		45 %	
Tilt sensor activation (front to back/side to side)	7°/5°		7°/5°	
Turning radius - inside/outside (tires)	12ft/21ft 6in	3.66 m/6.55 m	12ft/21ft 6in	3.66 m/6.55 m
Tires	41/18LL22.5		41/18LL22.5	

Power

Power	Diesel		Diesel	
Hydraulic tank capacity	40 gal	150 L	40 gal	150 L
Fuel tank capacity	35 gal	132L	35 gal	132L

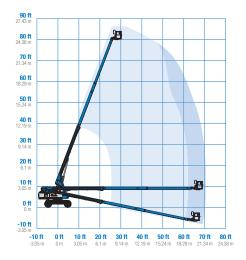
Weight(3) and Floor Loading(4)

Weight (tires)	35,500 lb	16,103 kg	38,000 lb	17,237 kg
Tire contact pressure	100 psi	689.47 kPa	100 psi	689.47 kPa
Occupied floor pressure (tires)	343 psf	16.42 kPa	366 psf	17.53 kPa

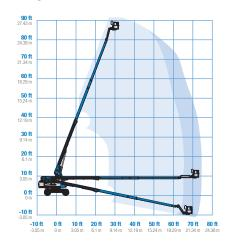
Sound and Vibration Levels

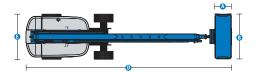
Sound Pressure level (ground workstation)	85 dBA	85 dBA
Sound Pressure level (platform workstation)	78 dBA	78 dBA
Vibrations	< 2.5 m/s ²	$< 2.5 \text{m/s}^2$

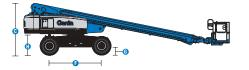
Range of motion S-80 HF

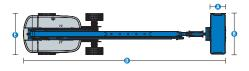


Range of motion S-85 HF











⁽⁴⁾ Floor loading information is approximate and may vary depending on options and machine configurations. It should be used only with adequate safety factors.



⁽¹⁾ The metric equivalent of working height adds 2m to platform height. The imperial equivalent adds 6ft to

platform height.
(2) Gradeability applies to driving on slopes and may vary depending on options and machine configurations. See operator's manual for details regarding slope ratings.

(3) Weight refers to standard configuration and may vary depending on options and/or country standards.

Genie® S®-80 HF & S-85 HF


SKU: Standard Model

SKU: Standard Model

• S-80 HF, 4WD*

• S-85 HF, 4WD*

* Build to Order



Positive air shutdown system for Deutz engines only









Sensitive Terrains

Dual Capacity



Genie Genuine Accessories(1)

- Lift Tools Productivity Tools
- Tech Pro Link Handheld Device

(1) More accessories available from Genie Genuine Parts.

Product specifications are subject to change without notice or obligation. Photographs and/or drawings herein are for illustrative purposes only. Refer to the appropriate Operator's Manual for instructions on proper equipment use. Failure to follow instructions in the Operator's Manual may result in serious injury or death. The only warranty applicable to our equipment is the standard written warranty applicable to the particular product and sale and we make no other warranty, express or implied. Products and services listed may be trademarks, service marks or trade names of Terex Corporation and/or their subsidiaries in the USA and many other countries. Terex, Genie, Quality By Design, Xtra Capacity, Lift Power, Lift Guard, Lift Tools, Lift Connect and Tech Pro Link are registered trademarks of Terex Corporation or its subsidiaries.



