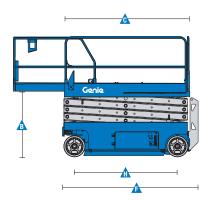
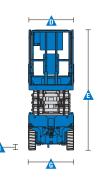
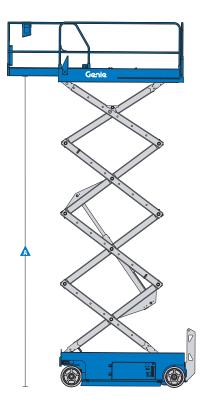


# Self-Propelled Scissor Lifts

GS<sup>™</sup>-4047







### Specifications

Model	GS-4047	
Measurements	US	Metric
Working height maximum - indoor <sup>1</sup>	45 ft 2 in	13.94 m
- outdoor¹	30 ft	9.32 m
▲ Platform height maximum - indoor	39 ft 2 in	11.94 m
- outdoor	24 ft	7.32 m
A Platform height - stowed	4 ft 8 in	1.43 m
A Platform length - outside	7 ft 5 in	2.26 m
- extended	10 ft 5 in	3.18 m
▲ Platform width - outside	3 ft 10 in	1.16 m
A Height - stowed: folding rails	8 ft 4 in	2.55 m
- rails lowered	6 ft 5 in	1.96 m
▲ Length - stowed	8 ft 2 in	2.48 m
- extended	10 ft 5 in	3.18 m
<b>A</b> Width	3 ft 11 in	1.20 m
★ Wheelbase	6 ft 1 in	1.85 m
▲ Ground clearance - center	4 in	0.1 m
- with pothole guards deployed	0.9 in	0.02 m
Roll-out platform extension deck	3 ft	0.91 m
Guardrail height	3 ft 7 in	1.1 m
Toeboard height	6 in	15 cm

#### **Productivity**

Max platform occupancy (in/out)	3/1	
Lift capacity	770 lbs	350 kg
Lift capacity - extension deck	250 lbs	113 kg
Drive height	Full height	
Drive speed - stowed	2.0 mph	3.2 km/h
Drive speed - raised	0.5 mph	0.8 km/h
Gradeability - stowed <sup>2</sup>	25%	
Turning radius - inside	zero	
Turning radius - outside	7 ft 7 in	2.31 m
Raise/lower speed	71/41 sec	
Tilt sensor activation - front to back	3°	
- side to side	1.5°	
Controls	proportional	
Drive	dual front wheel	
Multiple disc brakes	dual rear wheel	
Tires solid non-marking	15 x 5 in	38 x 13 cm

#### Power

Power source	24 V DC, 300 Ah (four 12 V, 150 Ah batteries		
	in parallel ser	ries)	
Hydraulic system capacity	7.5 gal	28.4 L	
Weight <sup>3</sup> / Floor Loading <sup>4</sup>			

Weight - ANSI/CSA	7,149 lbs	3,243 kg
Tire load, maximum:	2,735 lbs	1,241 kg
Tire contact pressure:	180 psi	1,238 kPa
Occupied floor pressure:	275 psf	13.17 kPa

#### Standards Compliance

ANSI A92.20, CSA B354.6, CE EN280, AS 1418.10

<sup>&</sup>lt;sup>1</sup> The metric equivalent of working height adds 2 m to platform height. U.S. adds 6 ft to platform height.

<sup>&</sup>lt;sup>2</sup> Gradeability applies to driving on slopes. Gradeability may vary depending on the weight of options installed on machine. See operator's manual for details regarding slope ratings.

<sup>&</sup>lt;sup>3</sup> Weight will vary depending on options and/or country standards.

<sup>&</sup>lt;sup>4</sup> Note: Floor loading information is approximate and does not incorporate different option configurations. It should be used only with adequate safety factors.



## Self-Propelled Scissor Lifts

GS<sup>™</sup>-4047

### **Features**

#### Standard Features

#### Measurements

#### GS-4047

- 45 ft 2 in (13.94 m) working height
- Up to 550 lbs (249 kg) lift capacity

#### Productivity

- Drive at full height
- Folding rails with full height swing gate
- SmartLink<sup>™</sup> dual zone control
- Proportional lift and drive
- Platform load sense system
- Platform control guard
- Platform control with battery charge indicator
- AC power to platform
- Universal 27A smart charger
- Lanyard attachment points
- Manual platform lowering valve
- Emergency stop at both platform and ground controls
- Rear wheel multiple disc brakes
- Front wheel hydraulic dynamic braking
- Manual hydraulic brake release
- Swing-out component trays
- Pothole guards
- Tilt level sensor with audible alarm
- Dual flashing LED beacons
- Descent alarm
- Electronic horn
- Hour meter
- Motion alarm
- Lift Connect<sup>™</sup> Telematics
- Tech Pro<sup>™</sup> Link compatible

#### Power

- 24 V DC, 300 Ah (four 12 V 150 Ah batteries in parallel series)
- Universal 20 amp smart charger

#### **Standard Features**

#### Platform

- 7 ft 5 in x 3 ft 9.3 in (2.26 x 1.15 m) steel platform
- 3 ft 9.3 in (0.91 m) extension deck

#### Drive

• Dual front wheel hydraulic drive

#### Tires

Solid non-marking



#### **Options & Accessories**

#### **Productivity Options**

- Air line to platform
- Automotive-style horn
- · Platform control guard
- Lift Tools<sup>™</sup> Pipe Cradle
- Lift Tools Panel CradleLift Tools Work Tray
- Lift Guard<sup>™</sup> Contact Alarm

#### **Power Options**

- Power inverter (120 V / 60 Hz)¹
- Drive cutout while charging

<sup>1</sup> Not available with EE rating

#### Genie United States

6464 185th Ave. NE Redmond, WA 98052

Telephone +1 (425) 881-1800 Toll Free in USA/Canada +1 (800)-536-1800

Fax +1 (425) 883-3475

Distributed By:



Effective Date: November, 2019. Product specifications and prices are subject to change without notice or obligation. The photographs and/or drawings in this document are for illustrative purposes only. Refer to the appropriate Operator's Manual when using our equipment or to otherwise act irresponsibly may result in serious injury or death. The only warranty applicable to our equipment is the standard written warranty applicable to the particular product and sale and we markly, express or implied. Products and services listed may be trademarks, service marks or trade names of Terex Corporation and/or their subsidiaries in the USA and many other countries. Terex, Genie and AWP are registered trademarks of Terex Corporation or its subsidiaries. © 2019 Terex Corporation.

GS47 02101. Part No. 127310 WWW.geniellift.com