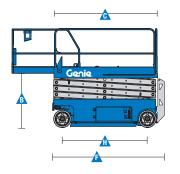
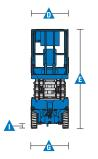
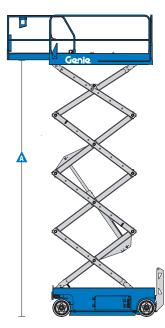


Self-Propelled Scissor Lifts GS[™]-2032, GS-2632 & GS-3232

Specifications







Models	GS-2032		GS-2632		GS-3232	
Measurements	US	Metric	US	Metric	US	Metric
Working height maximum - indoor ¹	26 ft 1 in	8.13 m	32 ft 1 in	9.96 m	38 ft 1 in	11.78 m
- outdoor ¹	22 ft	6.88 m	25 ft	7.79 m	24 ft	7.49 m
A Platform height maximum - indoor	20 ft 1 in	6.13 m	26 ft 1 in	7.96 m	32 ft 1 in	9.78 m
- outdoor	[·] 16 ft	4.88 m	19 ft	5.79 m	18 ft	5.49 m
Platform height stowed	3 ft 6 in	1.07 m	3 ft 11 in	1.20 m	4 ft 4 in	1.32 m
🛕 Platform length - outside	7 ft 5 in	2.27 m	7 ft 5 in	2.27 m	7 ft 5 in	2.27 m
extended	10 ft 5 in	3.18 m	10 ft 5 in	3.18 m	10 ft 5 in	3.18 m
Roll-out platform extension deck	3 ft	0.91 m	3 ft	0.91 m	3 ft	0.91 m
🛕 Platform width - outside	2 ft 8 in	0.81 m	2 ft 8 in	0.81 m	2 ft 8 in	0.81 m
Guardrail height	3 ft 7 in	1.1 m	3 ft 7 in	1.1 m	3 ft 7 in	1.1 m
Toeboard height	6 in	15 cm	6 in	15 cm	6 in	15 cm
🛕 Height-stowed: folding rails	7 ft 2 in	2.17 m	7 ft 7 in	2.32 m	8 ft	2.44 m
rails folded	5 ft 11 in	1.8 m	6 ft 4 in	1.94 m	6 ft 10 in	2.07 m
🛕 Length - stowed	8 ft	2.44 m	8 ft	2.44 m	8 ft	2.44 m
Length - extended	10 ft 11 in	3.33 m	10 ft 11 in	3.33 m	10 ft 11 in	3.33 m
🛕 Width	2 ft 8 in	0.81 m	2 ft 8 in	0.81 m	2 ft 8 in	0.81 m
🔥 Wheelbase	6 ft 1 in	1.85 m	6 ft 1 in	1.85 m	6 ft 1 in	1.85 m
🛕 Ground clearance - center	5 in	12 cm	5 in	12 cm	5 in	12 cm
- with pothole guards deployed	0.9 in	2.3 cm	0.9 in	2.3 cm	0.9 in	2.3 cm

Productivity

		E-drive: 4.0 gal / 15.1 L						
Hydraulic system capacity		Hydraulic drive	``	suttonos		battorio3)		
Power Power source	24 V DC (four 6V	hatteries)	24 V DC (four 6)	/ hatteries)	24 V DC (four 6\	/ hatteries)		
Tires - solid non-marking	15 x 5 in	38 x 13 cm	15 x 5 in	38 x 13 cm	15 x 5 in	38 x 13 cm		
	E-drive: dual AC electric drive, front wheel							
Brakes		Hydraulic drive: dual hydraulic, rear wheel						
		E-drive: dual AC electric drive, front wheel						
Drive		Hydraulic drive	: dual hydraulic, f	ront wheel				
Controls	proportional		proportional		proportional			
- side to side	1.5°		1.5°		1.5°			
Tilt sensor activation - front to back	3°		3°		3°			
Raise / lower speed	41 / 33 sec	2.10 11	43 / 33 sec	2.10 11	58 / 32 sec	2.10 11		
Turning radius - outside	7 ft	2.13 m	7 ft	2.13 m	7 ft	2.13 m		
Turning radius - inside	zero		zero		zero			
side to side					5°			
Maximum outrigger leveling:					3			
front to back					3°			
Gradeability - stowed ² Maximum outrigger leveling:	25%		25%		25%			
Drive speed - raised	0.5 mph	0.8 km/h	0.5 mph	0.8 km/h	0.5 mph	0.8 km/h		
Drive speed - stowed	2.0 mph	3.2 km/h	2.0 mph	3.2 km/h	2.0 mph	3.2 km/h		
Drive height	full height		full height	0.01 //	22 ft	6.71 m		
Extension deck capacity	250 lbs	113 kg	250 lbs	113 kg	250 lbs	113 kg		
Lift capacity	800 lbs	363 kg	500 lbs	227 kg	500 lbs	227 kg		
Maximum platform occupancy (in/out)	2/1		2/1		2/1			

Weight[®] / Floor Loading Weight - ANSI, CSA, CE 4,038 lbs 1,832 kg 4,729 lbs 2,145 kg 5,367 lbs 2,434 kg Tire load, maximum 1,692 lbs 767 kg 1,820 lbs 826 kg 1,909 lbs 866 kg 824 kPa 125 psi 864 kPa Tire contact pressure 111 psi 766 kPa 119 psi Occupied floor pressure 247 psf 11.82 kPa 270 psf 12.91 kPa 307 psf 14.72 kPa

Standards Compliance

ANSI A92.20, CSA B354.6, CE EN280, AS 1418.10

¹ The metric equivalent of working height adds 2 m to platform height. U.S. adds 6 ft to platform height.

² Gradeability applies to driving on slopes, see operator's manual for details regarding slope ratings.

³ Weight will vary depending on options and/or country standards.
⁴ Note: Floor loading information is approximate and does not incorporate different option configurations. It should be used only with adequate safety factors.



Self-Propelled Scissor Lifts

GS[™]-2032, GS-2632 & GS-3232

Features

Standard Features

Measurements

GS-2032

- 26 ft 1 in (8.13 m) working height
- Up to 800 lbs (363 kg) lift capacity **GS-2632**
- 32 ft 1 in (9.96 m) working height
- Up to 500 lbs (227 kg) lift capacity **GS-3232**
- GS-3232
- 38 ft 1 in (11.78 m) working height
- Up to 500 lbs (227 kg) lift capacity

Productivity

- 89 x 32 in (2.26 x .81 m) steel platform
- 3 ft (.91 m) extension deck
- Folding rails with half-height swing gate
- Automatic leveling outriggers (GS[™]-3232 only)
- Dual front wheel drive
- Universal 27A smart charger
- Rear recessed charger receptacle
- SmartLink[™] dual zone control
- Proportional lift and drive
- Platform load sense system
- Platform control guard
- Platform control with battery charge indicator and diagnostic display
- On-board diagnostic system
- AC power to platform
- Lanyard attachment points
- Manual platform lowering valve
- Emergency stop at both platform and ground controls
- Rear wheel multiple disc brakes
- Front wheel hydraulic dynamic braking
- Manual hydraulic brake release
- Swing-out component trays
- Solid non-marking tires
- Pothole guards
- Tilt level sensor with audible alarm

Genie United States

6464 185th Ave. NE Redmond, WA 98052 Telephone +1 (425) 881-1800 Toll Free in USA/Canada +1 (800)-536-1800 Fax +1 (425) 883-3475

Standard Features

- Productivity (continued)
- Side & rear forklift pockets
- Maintenance free steel diamond plate platform
- Dual flashing LED beacons
- Descent alarm
- Electronic horn
- Hour meter
- Motion alarm
- Tech Pro[™] Link compatible

Power

• 24 V DC (four 6 V batteries)



Options & Accessories

Productivity Options

- Air line to platform
- Automotive horn*
- Biodegradable hydraulic fluid
- Lift Tools[™] Pipe Cradle
- Lift Tools Panel Cradle
- Lift Tools Work Tray
- Lift Guard[™] Contact Alarm
- Lift Connect[™] Telematics

Power Options

- E-drive (AC electric drive system) (standard on GS-3232)
- Power Inverter (120 V/60 Hz)1
- EE rating
- AGM maintenance-free batteries
- Drive cutout while charging

¹ Not available with EE rating

Distributed By:



Effective Date: October, 2020. Product specifications and prices are subject to change without notice or obligation. The photographs and/or drawings in this document are for illustrative purposes only. Refer to the appropriate Operator's Manual for instructions on the proper use of this equipment. Failure to follow the appropriate Operator's Manual when using our equipment or to otherwise act irresponsibly may result in serious injury or death. The only warranty applicable to our equipment is the standard written warranty applicable to the particular product and sale and we make no other warranty, express or implied. Products and services listed may be trademarks, service marks or trade names of Terex Corporation and/or their subsidiaries in the USA and many other countries. Terex, Genie and AVP are registered trademarks of Terex Corporation or its subsidiaries. © 2020 Terex Corporation.