# Genie® GS™-3232 & GS-3246

# **Specifications**

Models	GS-3232		GS-3246		
Measurements	US	Metric	US	Metric	
Working height max indoor <sup>(1)</sup>	38 ft 1 in	11.78 m	38 ft 1 in	11.78 m	
Working height max outdoor <sup>(1)</sup>	24 ft	7.49 m	28 ft	8.71 m	
Platform height max indoor	32 ft 1 in	9.78 m	32ft 1 in	9.78 m	
Platform height max outdoor	18 ft	5.49 m	22 ft	6.71 m	
B Platform height - stowed	4ft 4in	1.32 m	4ft 4in	1.32 m	
O Platform length - outside	7ft 5in	2.26 m	7 ft 5 in	2.26 m	
O Platform length - outside, extended	10 ft 5 in	3.18 m	10ft 5in	3.18 m	
Slide-out platform extension deck - length	3 ft	0.91 m	3 ft	0.91 m	
D Platform width - outside	32.9 in	0.84 m	3 ft 10 in	1.18 m	
Guardrail height	3 ft 7 in	1.10 m	3 ft 7 in	1.10 m	
Toeboard height	6 in	15 cm	6 in	15 cm	
Machine Height - stowed (folding rails)	8ft	2.44 m	8 ft	2.44 m	
Machine Height - stowed (rails lowered)	6 ft 10 in	2.08 m	6 ft	1.83 m	
Dength machine - stowed	8ft	2.44 m	8 ft	2.44 m	
Dength machine - stowed, extended	10 ft 11 in	3.33 m	10 ft 11 in	3.33 m	
G Width	32.2 in	0.82 m	3 ft 10 in	1.18 m	
• Wheelbase	6ft 1 in	1.85 m	6ft 1 in	1.85 m	
• Ground clearance (center) - pothole guards retracted	5 in	12 cm	5 in	12 cm	
Ground clearance - pothole guards deployed	0.9 in	2.30 cm	0.9 in	2.30 cm	

# **Productivity**

rioudctivity				
Max. platform occupancy (in/out)	2/1		2/1	
Lift capacity	500 lb	227 kg	700 lb	318 kg
Lift capacity - extension deck extended	250 lb	113 kg	250 lb	113 kg
Max. platform drive height	20 ft	6.71 m	32ft 1 in	9.78 m
Drive speed - stowed	2.0 mph	3.2 km/h	2.0 mph	3.2 km/h
Drive speed - raised	0.5 mph	0.8 km/h	0.5 mph	0.8 km/h
Gradeability - stowed <sup>(2)</sup>	25 %		25 %	
Turning radius - inside/outside	0/7 ft	0/2.13 m	0/7ft 6in	0/2.29 m
Lifting speed - raise/lower	58/3	32 sec	53/34 sec	
Tilt sensor activation (front to back/side to side)	3°/	1.5°	3°/1.5°	
Max. outrigger leveling (front to back/side to side)	2°/5°			-
Tires - solid non-marking	15×5 in	38×13 cm	15×5 in	38×13 cm

#### **Power**

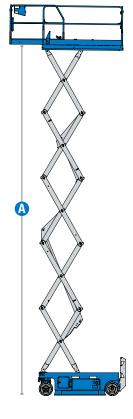
Power - FLA	24V DC (4×	6V 210Ah)	24V DC (4×6V 210Ah)		
Power - Lithium-Ion	24V DC (1×24V 90 Ah)		24V DC (1×24V 90 Ah)		
Hydraulic tank capacity (E-Drive)	4 gal	15 L	4 gal	15 L	

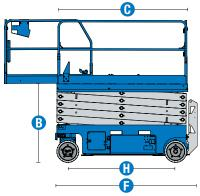
#### Weight(3) and Floor Loading(4)

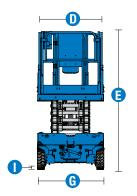
Weight and Floor Educing				
Weight	5,367 lb	2,434 kg	5,218 lb	2,367 kg
Weight max. (adding all possible options)	5,537 lb	2,512 kg	5,379 lb	2,440 kg
Tire load max.	1,909 lb	866 kg	2,227 lb	1,010 kg
Tire contact pressure	125 psi	864 kPa	146 psi	1,021 kPa
Occupied floor pressure	307 psf	14.72 kPa	210 psf	10.23 kPa

#### **Sound and Vibration Levels**

Sound Pressure level (ground workstation)	< 70 dBA		< 70 dBA		
Sound Pressure level (platform workstation)	< 70 dBA		< 70 dBA		
Vibrations	<8ft 2in/s2	$< 2.5 \mathrm{m/s^2}$	< 8 ft 2 in/s <sup>2</sup>	$< 2.5 \mathrm{m/s^2}$	







<sup>(4)</sup> Floor loading information is approximate and may vary depending on options and machine configurations. It should be used only with adequate safety factors.



<sup>(1)</sup> The metric equivalent of working height adds 2 m to platform height. US adds 6 ft to platform height.

<sup>(2)</sup> Gradeability applies to driving on slopes and may vary depending on options and machine configurations. See operator's manual for details regarding slope ratings.(3) Weight refers to standard configuration and may vary depending on options and/or country standards.

**Electric Slab Scissor Lifts** ANSI A92.20, CSA B354.6

# GS<sup>™</sup>-3232 & GS-3246

#### **SKU:** Standard Model

• GS323201AE0004: GS-3232, E-Drive

\* Build to Order

#### **SKU:** Standard Model

• GS324601AE0002: GS-3246, E-Drive

Op <sup>*</sup>	tion availability S		S+	Bt0
	Standard FLA flooded lead acid batteries	1	V	V
Power	AGM Maintenance-free batteries		0	0
	Lithium-lon battery			0
	Drive cut-out while charging			0
	Power Inverter		0	0
	Rear recessed charger receptacle	′	V	
	Folding rails, Full-height swing gate (GS-3246)	1	V	V
	Folding rails, Half-height swing gate (GS-3232)	1	V	V
	Slide out extension deck	′	V	V
	Air line to platform			0
	Automotive-style horn		0	0
_	AC power to platform	′	V	V_
rr	Descent, tilt and motion alarm	′	V	V_
Platform	Diamond plate platform deck		V	V_
윤	Dual LED flashing beacons		V	V_
_	Electric horn		V	V_
	Lanyard attachment points		V	V
	Platform control guard (PCON)		V	V
	Platform load sense system		V	V_
	Proportional drive and lift		V	
	SmartLink dual zone control system		V	
	Lift Connect Telematics			0
	Lift Connect with Access Manager upgrade		0	0
	Biodegradable hydraulic oil			0
	Lift Guard White Noise Alarm		0	0
	Lift Tools Spill Guard (E-Drive)			0
sis	Auto leveling hydraulic outriggers (GS-3232)		V	V
	Auxiliary platform lowering		V	V
	Driveable at full height (GS-3246 only)		~	
388	Dual front wheel sealed AC electric drive motors (E-Drive)		V	
Chassis	Dual wheel multi-disc brakes		~	
	Electric brake release (E-Drive)		V	
	Manual brake release (Hydraulic Drive)		V	V
	On board diagnostic system with battery charge indicator		V	<u> </u>
	Pothole protection	_	V	<u> </u>
	Side and rear fork pockets		V	V_
	Solid non-marking tires		V	<u> </u>
	Tech Pro Link connector		V	<u> </u>
L	Tie-down and lifting points		V	

S Standard S+ Standard + Bt0 Build to Order Standard Features **Options** 







Indoor & Outdoor Use Side Forklift Pockets

E-Drive



# Genie Genuine Accessories(1)

- Lift Tools Productivity Tools
- Lift Connect Telematics
- Tech Pro Link Handheld Device
- (1) More accessories available from Genie Genuine Parts.

Product specifications are subject to change without notice or obligation. Photographs and/or drawings herein are for illustrative purposes only. Refer to the appropriate Operator's Manual for instructions on proper equipment use. Failure to follow instructions in the Operator's Manual may result in serious injury or death. The only warranty applicable to our equipment is the standard written warranty applicable to the particular product and sale and we make no other warranty, express or implied. Products and services listed may be trademarks, service marks or trade names of Terex Corporation and/or their subsidiaries in the USA and many other countries. Terex, Genie, Quality By Design, Xtra Capacity, Lift Power, Lift Guard, Lift Tools, Lift Connect and Tech Pro Link are registered trademarks of Terex Corporation or its subsidiaries.

