Articulated Boom Lifts ANSI A92.20, CSA B354.6

Genie® Z®-45 XC™ & Z-45 HF

Specifications

Models	Z-45 XC		Z-45 HF	
Measurements	US	Metric	US	Metric
Working height max. ⁽¹⁾	51 ft 6 in	15.86 m	51 ft 6 in	15.86 m
Platform height max.	45 ft 6 in	13.86 m	45 ft 6 in	13.86 m
Horizontal reach max.	24 ft 9 in	7.55 m	24ft 9in	7.55 m
Up and over clearance max.	24 ft 5 in	7.44 m	24ft 5 in	7.44 m
Platform length	2ft 6in	0.76 m	2ft 6in	0.76 m
B Platform width	6 ft	1.83 m	6ft	1.83 m
• Height - stowed	7 ft 4 in	2.25 m	7ft 4in	2.25 m
D Length - stowed	21 ft 10 in	6.65 m	21 ft 10 in	6.65 m
Width	7 ft 6 in	2.29 m	8 ft 5 in	2.57 m
G Wheelbase	6ft 8in	2.03 m	6ft 8in	2.03 m
G Ground clearance - center	14.8 in	0.37 m	14.8 in	0.37 m

Productivity

Troductivity				
Lift capacity max unrestricted	660 lb	300 kg	600 lb	272 kg
Lift capacity max restricted	1,000 lb	454 kg		
Platform rotation	160°		160°	
Jib length	5ft	1.52 m	5ft	1.52 m
Vertical jib rotation	133°		133°	
Turntable rotation	355°		355°	
Turntable tailswing	0 in	0 cm	0 in	0 cm
Drive speed - stowed(2)	4.5 mph	7.24 km/h	4.5 mph	7.24 km/h
Drive speed - raised	0.61 mph	0.98 km/h	0.61 mph	0.98 km/h
Gradeability - stowed(2)	45 %		45 %	
Tilt sensor activation (front to back/side to side)	4.5°/4.5°		4.5°/4.5°	
Turning radius - inside/outside	5ft 6in/14ft 9in	1.68 m/4.50 m	5ft 6in/14ft 9in	1.68 m/4.50 m
Tires (foam-filled)	315/55 D20			

Power

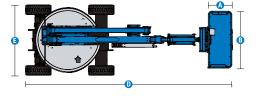
Power	Dies	sel	Die	sel
Auxiliary power unit	12V	DC	12V	DC
Hydraulic tank capacity	22 gal	83 L	22 gal	83 L
Fuel tank capacity	17 gal	64 L	17 gal	64 L

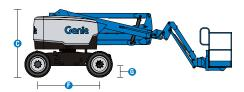
Weight(3) and Floor Loading(4)

Weight	16,360 lb	7,421 kg	16,050 lb	7,280 kg
Tire contact pressure	80 psi	552 kPa	38 psi	262 kPa
Occupied floor pressure (tires)	231 psf	11.08 kPa	229 psf	10.94 kPa

Sound and Vibration Levels

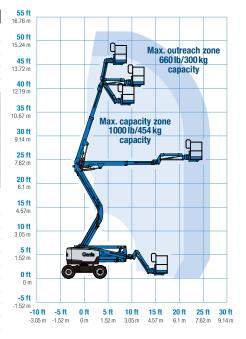
Sound Pressure level (ground workstation)	87 d	BA	87 (dBA
Sound Pressure level (platform workstation)	82 d	BA	820	dBA
Vibrations	8 ft 2 in/s ²	2.5 m/s ²	8ft 2in/s2	2.5 m/s ²





- (1) The metric equivalent of working height adds 2 m to platform height. The imperial equivalent adds 6ft to platform height.
- (2) Gradeability applies to driving on slopes and may vary depending on options and machine configurations. See operator's manual for details regarding slope ratings.(3) Weight refers to standard configuration and may vary depending on options and/or country standards.
- (4) Floor loading information is approximate and may vary depending on options and machine configurations. It should be used only with adequate safety factors.

Range of motion Z-45 XC





Articulated Boom Lifts ANSI A92.20, CSA B354.6

Genie® Z®-45 XC™ & Z-45 HF

SKU: Standard Model

- **Z45XC001AF0001:** Z-45 XC, 4WD
- **Z45XC001AF0006:** Z-45 XC, Lift Power 3kW Welder Ready, 4WD
- Z45XC001AF0007: Z-45 XC, Lift Power 12kW Welder Ready, 4WD
- * Build to Order

Up	tion availability		S+	Bt
	49 hp, 37 kW, Deutz D2.9L, Diesel, T4f	,	V	V
	49 hp, 36 kW, Perkins 404F-E22T, Turbo Diesel, T4f			
_	60 hp, 44.7 kW, Ford MSG425 gas/LPG Dual Fuel			
Power	Cold weather package			
Ó	LPG tank 33.5 lb		0	0
•	Positive air shutdown system			
	Anti-restart engine protection	•	V	V
	Auto engine fault shutdown	•	V	V
_	6ft/1.83m dual-entry platform with side swing gate	,	V	-
		,	V	v
Air line to platform Control box covers				
	49 hp, 36 kW, Perkins 404F-E22T, Turbo Diesel, T4f 60 hp, 44.7 kW, Ford MSG425 gas/LPG Dual Fuel Cold weather package LPG tank 33.5 lb Positive air shutdown system Anti-restart engine protection Auto engine fault shutdown 6ft/1.83m dual-entry platform with side swing gate Dual axis joystick steering Thumb rocker steering Air line to platform Control box covers Lift Guard Full Mesh panels Lift Guard Half Mesh panels Light Package: drive and work lights Platform auxiliary top rail Lift Power 3kW AC Generator, 110V/60Hz Lift Power 3kW AC Generator, 220V/50Hz Lift Power 12kW Welder ready 600lb/272kg load capacity with auto envelope control (HF model) 660lb/300kg & 1000lb/454kg dual load with auto envelope control AC Power cord to platform Alarm package: flashing beacons, descent, travel and tilt alarms Drive enable system Horn Lift Guard Contact Alarm Lift Tools Work Tray Platform load sense system Proportional controls Self-levelling platform Lift Connect Telematics Telematics-ready Lift Connect with Access Manager upgrade Biodegradable hydraulic oil Fire resistant hydraulic oil Fire resistant hydraulic oil High floatation, air-filled tires Rough terrain, foam-filled tires		0	
				С
Light Package: drive and work I	Light Package: drive and work lights		0	C
				C
_	Lift Power 3kW AC Generator, 110V/60Hz			
Ē	Lift Power 3kW AC Generator, 220V/50Hz			
Platform	Lift Power 12kW Welder ready			
<u>a</u>	600lb/272kg load capacity with auto envelope control (HF model)	'	V	V
•	660lb/300kg & 1000lb/454kg dual load with auto envelope control	•	V	v
	AC Power cord to platform	•	V	v
	Alarm package: flashing beacons, descent, travel and tilt alarms	•	V	v
	Drive enable system	•	V	v
	Horn	,	V	V
	Lift Guard Contact Alarm	•	V	v
	Lift Tools Work Tray	•	V	v
	Platform load sense system	•	V	v
	Proportional controls	•	V	v
	Self-leveling platform	′	V	v
_	Lift Connect Telematics	Ť	0	
			V	-
			0	
	_ 0 /			
'n		,	V	V
SS	Rough terrain, foam-filled, non-marking tires		0	
cnassis	Hostile environment kit			
5	Tow package			
	2 speed wheel motors	,	V	V
	Active oscillating axle	,	V	v
	Chassis tilt drive function cut-out	,	V	v
	Chassis tilt lift function cut-out	_	~	v
	Dual parallelogram lift linkage	,	~	v
	Hour meter	,	V	v
	Hydraulic oil cooler	,	V	v

S Standard
S+ Standard +
■ Bt0 Build to Order
✓ Standard Features
O Options







Zero Tailswing

Rugged Terrainability Zero-Load Calibration



Genie Genuine Accessories(1)

- Lift Tools Productivity Tools
- Lift Connect Telematics
- Tech Pro Link Handheld Device
- (1) More accessories available from Genie Genuine Parts.

Product specifications are subject to change without notice or obligation. Photographs and/or drawings herein are for illustrative purposes only. Refer to the appropriate Operator's Manual for instructions on proper equipment use. Failure to follow instructions in the Operator's Manual may result in serious injury or death. The only warranty applicable to our equipment is the standard written warranty applicable to the particular product and sale and we make no other warranty, express or implied. Products and services listed may be trademarks, service marks or trade names of Terex Corporation and/or their subsidiaries in the USA and many other countries. Terex, Genie, Quality By Design, Xtra Capacity, Lift Power, Lift Guard, Lift Tools, Lift Connect and Tech Pro Link are registered trademarks of Terex Corporation or its subsidiaries.

04/2



